PH 3-2½ Bollard

The fixture is designed based on the principle of a reflective three-shade system, which directs the light downwards. The shades have a matt white painted interior surface, diffusing the light in a comfortable way.







PH 3-2½ Bollard

Product info

Information

Earth anchor to be ordered separately. Anchor bolts to be sourced locally.

Mounting

Terminal block: 1x5x2.5mm². Terminal block positioning: In post. Cable entries: 2x bottom entries Ø 17mm. Looping: Approved, max. 5x2,5mm². Post w/base plate for surface mounting: H: 909mm incl. fixture head. Post dia. 32mm.

Finish

Black, powder coated.

Materials

Top shade: Spun stainless steel. Middle/lower shade: Spun stainless steel. Shadeholder: Form pressed glass. Post: Stainless steel.

Sizes and weights

Width x Height x Length (mm) | 283 x 909 x 283 Max 3.7 kg

Class

Ingress protection IP44. Electric shock protection I w. ground.

Specification notes

The innovation of light sources is ongoing. Consequently we only inform about the max. wattages. On www.louispoulsen.com we update a list of recommendable light sources.

Light source

1x60W E27

Information

Earth anchor to be ordered separately. Anchor bolts to be sourced locally.

Product family



PH 3-21/2 Wall

Product variants

Light source

1x60W E27





Design

Poul Henningsen

Weight

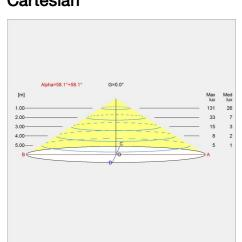
3.657

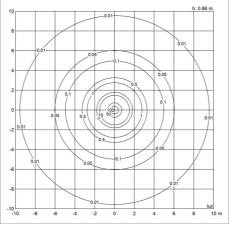
Finish

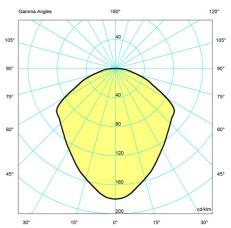
Black

Light distribution diagrams

Cartesian Isolux Polar







Spare parts & accessories

Product	Variant number
PH 3-2½ BOL/WAL, TOP SCREWS, 3 PCS. BLK.	5747293405
PH 3-2½ BOL/WAL, GLASS	5747293418
PH3-2½ BOL/TOLDBOD BOLEARTH ANCHOR NEW	5747293696

