PALISSADE PARK DINING BENCH

PRODUCT FACT SHEET





PALISSADE PARK DINING BENCH

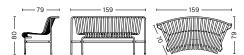
DESIGN BY RONAN & ERWAN BOUROULLEC, 2022

Designed by French duo Ronan and Erwan Bouroullec, the Palissade Park Dining Bench is a modular bench designed for outdoor use. The curved frame comes in two variants, which are designed to curve in two different directions, enabling the benches to be inward facing, or a combination of the two. When connecting a minimum of two benches, customised seating arrangements can be created in layouts such as circles, waves and arcs. The elegant design is united by the same symmetrical geometry and graphic idiom as the rest of the Palissade series, engineered to reproduce the same visual simplicity that allows it to integrate effortlessly into a natural landscape or urban setting. Specifically designed for outdoor use, the powder-coated steel has a protective outdoor primer for optimal durability and resilience, which makes it last for a longer period of time. Available in selected colours, the Park Dining Bench is ideal for creating unique seating configurations in gardens, parks and public spaces.

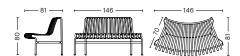
HIGHLIGHTS

- ·Part of an outdoor collection of tables, benches, chairs, stools, lounge chairs, chaise longue and sofas in varying sizes and colours.
- · A modular bench that can be customised in different layouts such as circles, waves or arcs.
- · A configuration of minimum two benches are required.
- ·The Palissade collection features a weatherproof outdoor powder coating.
- ·Suitable for a wide variety of private and public environments.
- · Qualified for contract use.

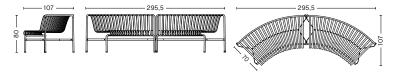
DIMENSIONS



PALISSADE PARK DINING BENCH | IN | ADD-ON | NOT FREESTANDING WIDTH 159 CM | 62.60"
DEPTH 79 CM | 31.10"
HEIGHT 80 CM | 31.50"
SEAT HEIGHT 45 CM | 17.72"
SEAT DEPTH 44 CM | 17.32"



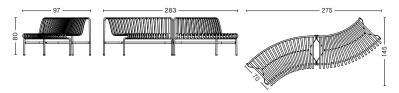
PALISSADE PARK DINING BENCH | OUT | ADD-ON | NOT FREESTANDING WIDTH 146 CM | 57.48"
DEPTH 81 CM | 31.89"
HEIGHT 80 CM | 31.50"
SEAT HEIGHT 45 CM | 17.72"
SEAT DEPTH 44 CM | 17.32"



PALISSADE PARK DINING BENCH | IN/IN | STARTER SET | SET OF 2 WIDTH 295,5 CM | 116.34" DEPTH 107 CM | 42.13" HEIGHT 80 CM | 31.50" SEAT HEIGHT 45 CM | 17.72" SEAT DEPTH 44 CM | 17.32"



PALISSADE PARK DINING BENCH | OUT/OUT | STARTER SET | SET OF 2 WIDTH 275 CM | 108.27"
DEPTH 107,5 CM | 42.32"
HEIGHT 80 CM | 31.50"
SEAT HEIGHT 45 CM | 17.72"
SEAT DEPTH 44 CM | 17.32"



PALISSADE PARK DINING BENCH | IN/OUT | STARTER SET | SET OF 2 WIDTH 283 CM | 111.42"
DEPTH 145 CM | 57.10"
HEIGHT 80 CM | 31.50"
SEAT HEIGHT 45 CM | 17.72"
SEAT DEPTH 44 CM | 17.32"

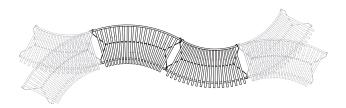
STARTER SET & ADD-ON



PALISSADE PARK DINING BENCH | IN/IN | STARTER SET & ADD-ON



PALISSADE PARK DINING BENCH | OUT/OUT | STARTER SET & ADD-ON



PALISSADE PARK DINING BENCH | IN/OUT | STARTER SET & ADD-ON

MATERIALS

PARK BENCH

Powder coated steel with a two-component coating; a primer and an outdoor powder coating which provides a barrier to corrosive elements, making it suitable for outdoor use.

GLIDER Plastic glider

OPTIONS

Palissade Park Dining Bench Cushion.

CONSTRUCTION

Welded steel construction featuring tubular design, with flat steel bar reinforcement cross underneath the seat. Plastic glider pre-mounted on each leg.

COUNTRY OF ORIGIN

China

COLOUR & FINISH

Please note that the colour codes are indicative.



ANTHRACITE POWDER COATED STEEL RAL 9011



SKY GREY POWDER COATED STEEL RAL 7038



OLIVE POWDER COATED STEEL RAL 6003

SUSTAINABILITY

HAY focuses on developing long-lasting products that minimise our environmental impact. We optimise the use of sustainable materials such as recycled materials, FSC-certified wood and water-based lacquer, with a growing number of eco-certified products. We have strict regulatory requirements, and the majority of our products are tested to comply with international standards for strength, durability and safety.

LINK TO ENVIROMENTAL PROFILE

TESTS

EN 16139:2013*	EN 581-1:2017*	EN 581-2:2015*
Furniture - Strength, durability and safety	Outdoor furniture - Seating and tables	Outdoor furniture - seating and tables for
- Requirements for non-domestic seating.	for camping, domestic and contract use -	camping, domestic and contract use - Part
L2: Extreme use - Loading according to	Part 1: General safety requirements	2: Mechanical safety requirements and test
Test severity L2.		methods for seating

^{*}The tests are performed on two connected Park Dining Benches.

CARE & MAINTENANCE

Our Care & Maintenance offers guidance for optimal maintenance of your HAY product. It includes advice and instructions on cleaning and caring for specific materials to prolong the life of your furniture. Find the guide at hay.com.

LINK TO CARE & MAINTENANCE

DOWNLOADS

Packshots and lifestyle photos, 2D / 3D files, care and maintenance, instructions, test certificates, product fact sheets, and product presentations are available in our Image Bank at hay.com.

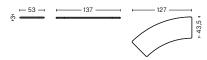
LINK TO IMAGE BANK



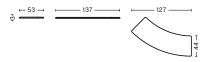
PALISSADE PARK DINING BENCH CUSHION

Adding extra comfort and functionality to the Palissade collection, the Palissade Cushion is specially formed to fit the Palissade Park Bench and Dining Bench perfectly. The thin, slightly padded cushion features an anti-slip bottom to keep it securely in place. Crafted in Teflon-coated fabric for a water-resistant finish, the cushions are available in three colours and can be used all year round.

DIMENSIONS



PALISSADE PARK DINING BENCH CUSHION | IN WIDTH 137 CM | 53.94" DEPTH 43.5 CM | 17.13" HEIGHT 3 CM | 1.18"



PALISSADE PARK DINING BENCH CUSHION | OUT WIDTH 137 CM | 53.94" DEPTH 44 CM | 17.32" HEIGHT 3 CM | 1.18"

MATERIALS

OUTDOOR FABRIC
Polyurethane foam, Non-slip backing.
100 % Olefin (Teflon water-repellent treatment).

FABRIC COLOUR

Please note that the colour codes are indicative.





